MINI SATELLITE

IN-ROOM, IN-WALL





MINI SATELLITE

IN-ROOM, IN-WALL

Triad's compact, multi-purpose Mini Sat delivers quality acoustics to intimate theater settings, two-channel music systems, and multiple household spaces. A carefully engineered two-way design blends seamlessly into its surroundings while delivering engaging, realistic audio. When joined with a subwoofer, Triad Mini Sats deliver dynamic sound, rivaling larger more imposing speakers. If your space requires discrete flexibility without compromising quality, Triad Mini Sats deliver the perfect solution.

In an industry of generic, mass-produced products, Triad combines craftsmanship and customization in every order. Handcrafted in the US using the finest materials and components, Triad's fully engineered, sealed, and internally braced MDF enclosures deliver intricate acoustics and effortless playback, actualizing the artist's intent. Use as a capable, standalone pair of speakers, or create a full-range surround sound experience by pairing with Triad LCRs and subs.

Distinguished by custom paint-matching and veneer finishes, Triad speakers achieve unobtrusive elegance while retaining the integrity of sound.

FEATURES

- Fully engineered, premium MDF enclosure
- · Acoustic suspension
- · Compact, two-way design
- · Custom paint matching available

IN-ROOM

- · Veneer or custom paint finishes available
- · Cloth grill

IN-WALL

- Flat design
- AcoustiPerf metal grill



MINI SATELLITE IN-ROOM AND IN-WALL

SPECIFICATIONS



IN-ROOM

1

Tweeter count

Tweeter size

MATERIALS

Tweeter type

Woofer size

Woofer type

IN-ROOM

1" (25 mm)

Fabric dome

Woofer count

4" (11 cm)

Paper/fiber blend

IN-WALL/4

1" (25 mm)

Fabric dome

4" (11 cm)

Paper/fiber blend



PERFORMANCE

Recommended amplifier power

Impedance

Frequency response (+/- 3 dB)

Cabinet specifications (L × W × D)

Frameless grill dimensions (L × W)

IN-ROOM

25 - 75W

8 ohms

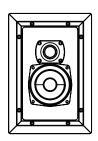
100 Hz - 20 kHz

IN-WALL/4

25 - 75W

8 ohms

90 Hz - 20 kHz



IN-WALL

IN-ROOM DIMENSIONS

With grill: $8^{7/8} \times 5^{1/4} \times 5^{5/16}$ " $(22.6 \times 13.3 \times 13.5 \text{ cm})$

5.4 lb (2.4 kg)

8 lb (3.6 kg)

IN-WALL/4

 $10^{3}/_{4} \times 7^{3}/_{16} \times 3^{15}/_{16}$ " $(27.3 \times 18.3 \times 9.9 \text{ cm})$

 $10^{7/8} \times 7^{5/16}$ " (27.6 × 18.5 cm)

 $12^{1}/_{16} \times 8^{1}/_{2}$ " (30.6 × 21.6 cm)

Α

7 lb (3.2 kg)

8 lb (3.6 kg)

PRODUCT NUMBERS

Hole cut out (L × W)

Product weight (ea.)

Shipping weight (ea.)

Painted finish

NCB size

Veneer finish

IN-ROOM

21003-4000-1

21003-6000-1

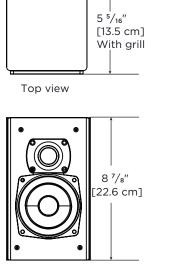
IN-WALL/4

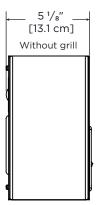
41403-1000-2

DIMENSIONS

5 1/4" [13.3 cm] -

Front view





IN-ROOM

Side view (right)

